

Niël Pretorius, Chief Executive Officer Riaan Davel, Chief Financial Officer 121 Mining Investment Americas

28-29 April 2021

NY STRACT





#### DISCLAIMER

Many factors could cause the actual results, performance or achievements to be materially different from any future results, performance or achievements that may be expressed or implied by such forward-looking statements, including, among others, adverse changes or uncertainties in general economic conditions in the markets we serve, a drop in the gold price, a sustained strengthening of the Rand against the Dollar, regulatory developments adverse to DRDGOLD or difficulties in maintaining necessary licenses or other governmental approvals, changes in DRDGOLD's competitive position, changes in business strategy, any major disruption in production at key facilities or adverse changes in foreign exchange rates and various other factors. These risks include, without limitation, those described in the section entitled "Risk Factors" included in our annual report for the fiscal year ended 30 June 2020, which we filed with the United States Securities and Exchange Commission on 29 October 2020 on Form 20-F. You should not place undue reliance on these forward-looking statements, which speak only as of the date thereof. We do not undertake any obligation to publicly update or revise these forward-looking statements to reflect events or circumstances after the date of this report or to the occurrence of unanticipated events. Any forward-looking statements included in this presentation have not been reviewed and reported on by DRDGOLD's auditors.

## **12 THINGS YOU NEED TO KNOW ABOUT US**



- 1. South Africa-based world leader in large-scale gold tailings retreatment
- 5.73Moz reserve
- 10.39Moz resource
- 1 000km<sup>2</sup> + operating footprint



## 3. Low operating risk

- relative to deep-level underground mining
- 'mining where the sun shines'
- summer rainfall the biggest risk ITO operational disruption



## 4. Highly mechanised

- digitisation 24/7/365 operational surveillance
- · small, skilled and experienced workforce
- years-long track record of labour stability



## 2. Two Witwatersrand operations

- Ergo
  - 3.13Moz reserve
  - 7.79Moz resource
- Far West Gold Recoveries
  - •2.60Moz reserve and resource

#### 5. R&D programme

· getting more out of less

### 6. Sound regulator relationships

- broad based black economic empowerment
- Mineral and Petroleum Resources
   Development Act-compliant



### 7. Power, water supply stability

- working arrangement with power utility Eskom
- reducing grid dependence option
- reducing potable water dependence

## 8. Compelling ESG proposition

- reversing gold mining's environmental legacy
- liberating land for redevelopment
- empowering host communities

# 9. No 1 among top 100 JSE-listed companies in 2020

 highest shareholder returns over the past five years

#### 10. Dividends

• 14 years' uninterrupted payments

# 11. R15 537m (US\$1 014m) market capitalisation at 31 December 2020

#### **12. Growth prospects**

 gold and beyond, leveraging Sibanye-Stillwater relationship



## **GROUP HIGHLIGHTS: SIX MONTHS ENDED 31 DECEMBER 2020**

as compared to six months ended 31 December 2019

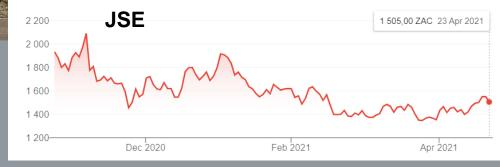


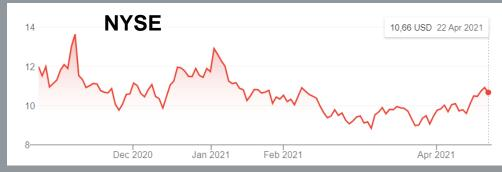
		<b>PRODUCTION</b> 2% decrease		AVERAGE RAND GOLD PRICE RECEIVED 42% increase	<b>REVENUE</b> 41% increase
		2 984kg		<b>R988 998</b> per kg	R2 977.4m
ALL-IN SUSTAINING COSTS 17% increase		<b>OPERATING PROFIT</b> 100% increase		HEADLINE EARNINGS	INTERIM DIVIDEND declared (25 cents per share for H12020)



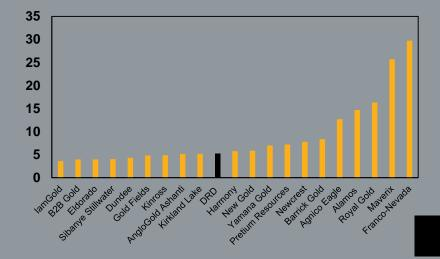
Environmental value-add highli	2020	2019	2018	
Environmental spend	Rm	54.4	45.8	51.6
Hectares of TSFs vegetated	Ha	66	56	35
Energy consumption	Mwh	350 914	392 007	383 151
Potable water consumption	Mł	2 659	2 732	3 377
Total carbon emissions	CO <sub>2</sub> e	372 025	416 324	372 678





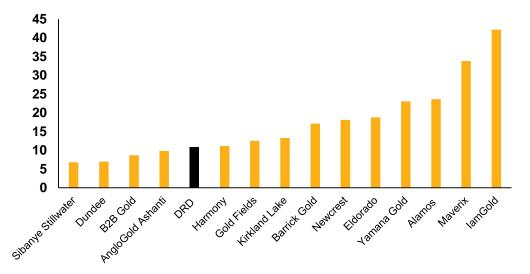


EV/EBITDA Source: Yahoo Finance; finance.yahoo.com



FCF Yield (%) Source: Wallmine (quoting NSYE, TSX and OTC as at 9 April 2021; wallmine.com) 14% 12% 10% 8% 6% 4% 2% 0% Sibane Silwater AngloCold Astranti Vanana Gold GoldFields Barriot Gold BIBGOID Hen Cold Franco Nevada Agrico Fagle kiikland Lake Pretim Resources lanGold RoyalGold Newciest Kinross Dundee Eldorado ORD Alamos

Price to Earnings (x) Source: Seeking Alpha; seekingalpha.com, as at 23 April 2021



#### Dividend Yield (%) Source: Marketbeat Stocks; marketbeat.com 8 7 6 5 4 3 2

1

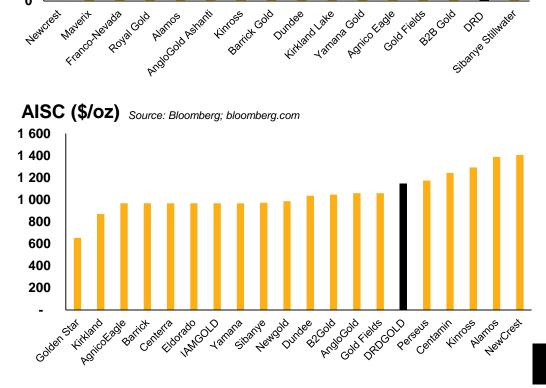
0

Newcrest

Franco Nevala

RoyalGold

Maverit



satick Gold

Kinross

Vanana Gold

Agrico Eagle

kinkand Lake

Dundee

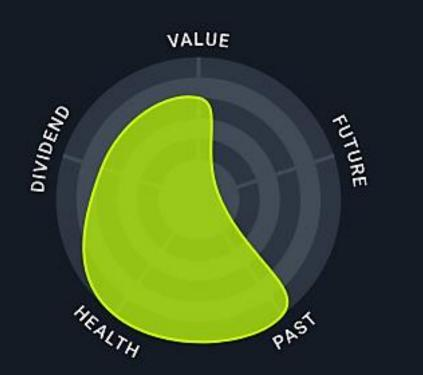


828 Cold

GoldFields







Flawless balance sheet with outstanding track record and pays a dividend.



- A company's score out of 5 for each criterion determines size, shape and colour of Snowflake
- The greater the number of successful checks, the larger, rounder and greener the snowflake will be







## 8%

increase in externally sourced potable water

## 0.3%

dust emissions exceedances

## R51.9m

spent on rehabilitation

tailings deposition facilities vegetated

52.5ha

## 26.6ha

lodged with NNR and awaiting approval

#### **TAILINGS MANAGEMENT**

Independent **Tailings Review Board** in place since 2018

1 A

Internal Tailings Performance Management System (TPMS) implemented for dedicated data collection, storage and processing. Ensures integrity of data for day-to-day management and oversight Review of Historical Interferometric Synthetic Aperture Radar (InSAR) imagery for mapping ground deformation over large areas

Quarterly drone surveillance



spent on socio-economic development, including through Broad-Based Livelihoods Programme and Merafong / Soweto / Ekurhuleni (MSE) initiative delivering COVID-19 relief to communities (R14.1 million spent in H12020)







FY2020 GUIDANCE	ERGO	FAR WEST GOLD RECOVERIES
<ul> <li>More than halfway to achieving the upper range of gold production target of between 165 000oz and 185 000oz</li> </ul>	Plans to increase deposition capacity continue	Work on Phase 2 feasibility study continues
<ul> <li>@ cash operating cost of ~R535 000/kg</li> </ul>		



## CONTACT DETAILS

 Niël Pretorius, CEO

 Riaan Dawel, CFO

 Tel:
 +27 (0) 11 470 2600

 Fax:
 +27 (0) 86 524 3061

 Email:
 niel.pretorius@drdgold.com

 riaan.davel@drdgold.com

 Website:
 www.drdgold.com

James Duncan, investor relations Email: james@rasc.co.za Registered office Corporate Office Park Cycad House, Building 17 Cnr 14<sup>th</sup> Ave / Hendrik Potgieter Road Weltevreden Park 1709 PO Box 390 Maraisburg 1700 South Africa

#### Shareholder data

(Incorporated in the Republic of South Africa) Registration No.1895/000926/06 JSE share code: DRD ISIN: ZAE 000058723 NYSE share code: DRD

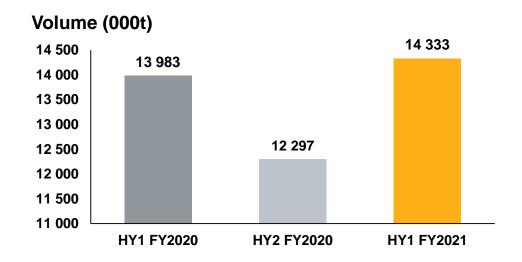


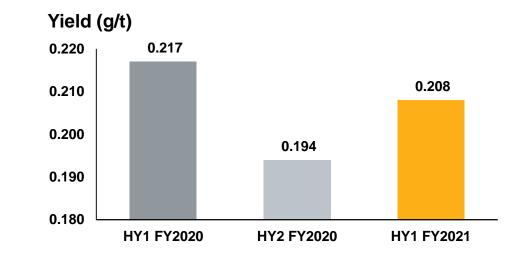
# **ADDITIONAL INFORMATION**

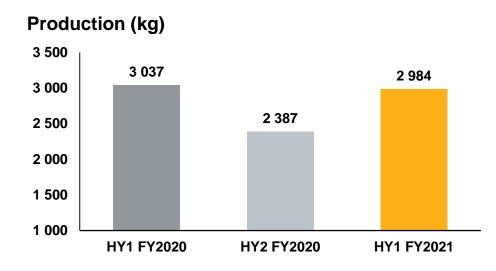
https://www.drdgold.com/investors-and-media/presentations/2021

## **GROUP OPERATING TRENDS**



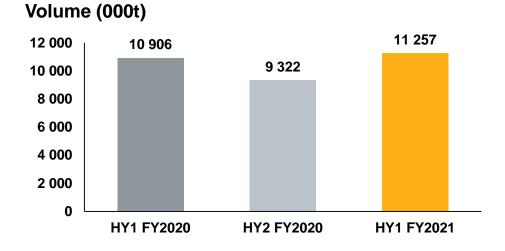


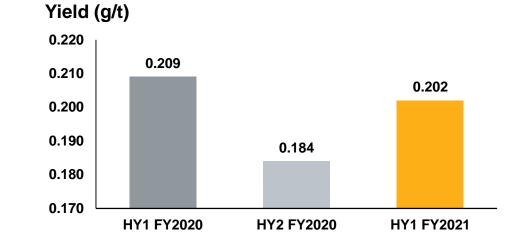




## **ERGO OPERATING TRENDS**



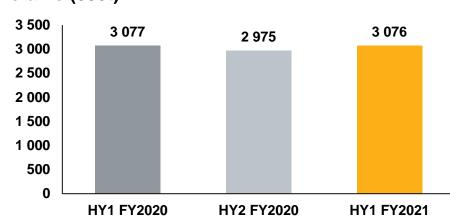




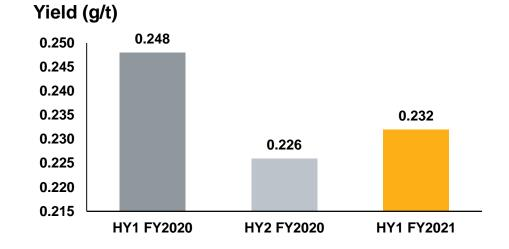
#### Production (kg) 2 300 2 100 1 900 1 900 1 500 1 300 1 100 900 HY1 FY2020 HY2 FY2020 HY1 FY2021

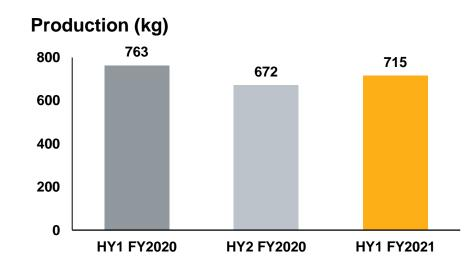
## **FWGR OPERATING TRENDS**



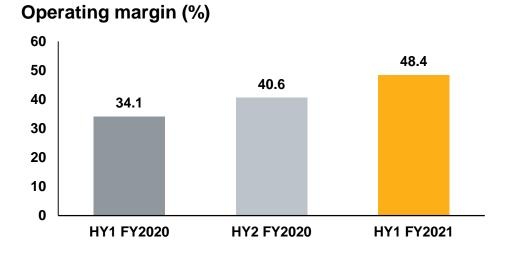


#### Volume (000t)

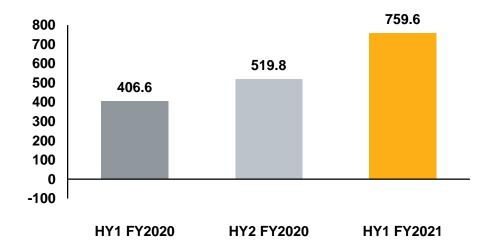


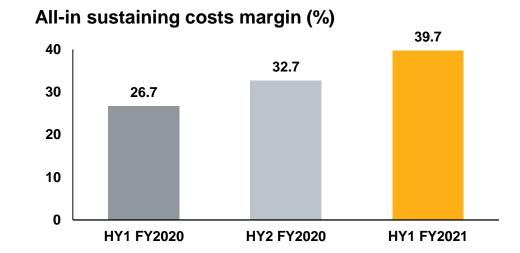




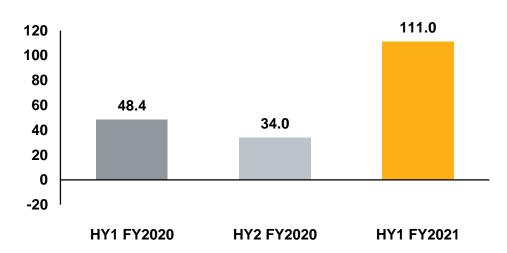


Free cash flow (Rm)

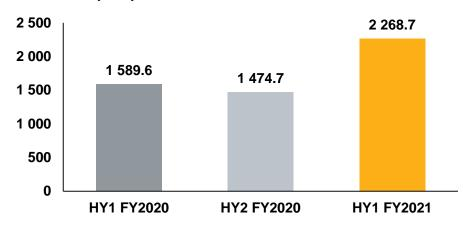




HEPS (cents per share)

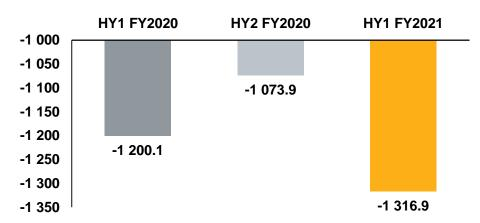




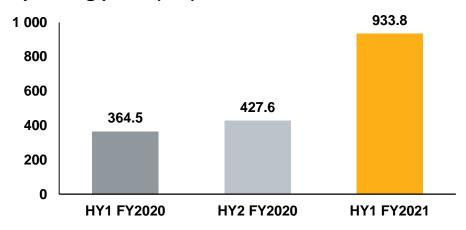


## Revenue (Rm)

Cash operating costs (Rm)

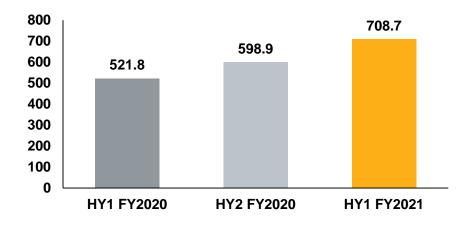


**Operating profit (Rm)** 



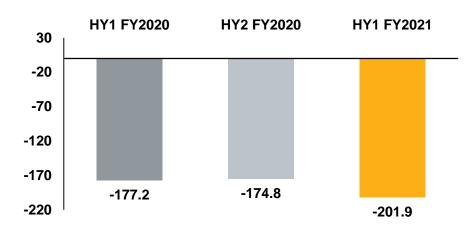
## **FWGR FINANCIAL RESULTS**



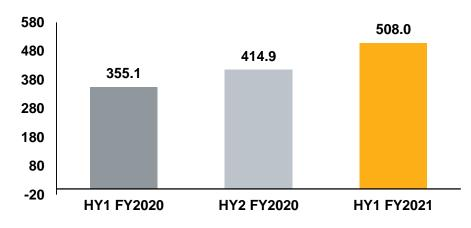


#### Revenue (Rm)





**Operating profit (Rm)** 





	Six months to 31 Dec 2020 Rm	Six months to 31 Dec 2019 Rm
Revenue	2 977.4	2 111.4
Cost of sales	(1 701.7)	(1 544.2)
Gross profit from operating activities	1 275.7	567.2
Other income	0.2	0.2
Administration expenses and other costs	(19.8)	(85.1)
Results from operating activities	1 256.1	482.3
Finance income	102.8	34.4
Finance expenses	(30.1)	(32.2)
Profit before tax	1 328.8	484.5
Income tax	(379.4)	(151.6)
Profit for the period	949.4	332.9



	As at 31 Dec 2020 Rm	As at 31 Dec 2019 Rm
Property, plant and equipment	2 697.1	2 738.0
Non-current investments and other assets	910.3	646.0
Deferred tax assets	8.3	9.3
Cash and cash equivalents	2 169.4	543.4
Other current assets	501.9	428.9
Total assets	6 287.0	4 365.6
Equity	4 726.9	2 884.9
Provision for environmental rehabilitation	567.9	695.7
Deferred tax liability	355.7	270.1
Other non-current liabilities	43.8	52.3
Current liabilities	592.7	462.6
Total equity and liabilities	6 287.0	4 365.6
Current ratio	4.5	2.1



	Six months to 31 Dec 2020 Rm	Six months to 31 Dec 2019 Rm
Net cash inflow from operating activities	982.3	452.9
Cash generated by operations	1 085.0	500.4
Interest and dividends received	85.7	13.1
Interest paid	(3.8)	(3.0)
Income tax paid	(184.6)	(57.6)
Net cash outflow from investing activities	(222.7)	(46.3)
Acquisition of property, plant and equipment	(202.1)	(37.3)
Proceeds on disposal of property, plant and equipment	0.2	0.2
Environmental rehabilitation payments	(20.8)	(9.2)
Net cash outflow from financing activities	(305.3)	(142.7)
Initial fees incurred on borrowings	(1.0)	-
Dividends paid on ordinary share capital	(299.1)	(136.8)
Repayment of lease liabilities	(5.2)	(5.9)
Increase in cash and cash equivalents	454.3	263.9
Opening cash and cash equivalents	1 715.1	279.5
Closing cash and cash equivalents	2 169.4	543.4



South Africa declares State of Disaster operations continue	<ul> <li>health and safe</li> </ul>	s lockdown regula ining resumes at 50 ety precautions rem sheet allows for co	ations 0% of capacity ain in place	uth Africa moves to operations back at the health and safety provided and safety provided to the 2.1% of workforce the 4 cases out of 54 stands of the stand	full production recautions remain in place ested positive		South Africa eturns to level 1 lockdown
15 March 2020	26 March 2020	16 April 2020	1 June 2020	18 August 2020	21 September 2020	28 December 2020	28 February 2021
Natio • o • di • di • e • E • E • F • so di	Africa declares 21-d nal Lockdown perations temporarily h spensation for surface perations – regulators, ngaged on work resum rgo resumes with 34% WGR with 60% of staff creening, hygiene, soci istancing, personal prot quipment measures prior	alted mining unions ption of staff, al tective	<ul> <li>South Africa moves to lockdown level 3</li> <li>underground mining resumes at 100% of capacity</li> <li>health and safety precautions remain in place</li> <li>strong balance sheet allows for continued caution</li> </ul>	South Africa lockdown lev • health and precaution remain in • 1.9% of w tested pos • 3 cases o still active • no fatalitie	rel 2 d safety ns place orkforce sitive ut of 52	South Africa return adjusted level 3 lockdown • Operations proce with continued caution. Total 23 COVID-19 tests conducted to 31 December 2020	ed



## **BEYOND OUR GATES**



# The MSE Initiative Support for 6 264 families in need





Awards of Appreciation from City of Johannesburg and social partners for MSE Relief efforts





**Broad Based Livelihoods Programme** expands ITO footprint, capacity-building